



Mayor Ben McAdams

2019 Proposed Budget Salt Lake County



Presented by Darrin Casper, CFO October 23, 2018







2019 Budget Goals

- Stay fiscally conservative
 - Maintain structural balance
 - Budgeted General Fund balance at or above \$37.5M
- Make data-driven budget decisions
- Aligned with TCAC on employee compensation and pay compression
- Continued focus on capital maintenance, including information systems investments
- Accurately project revenues with new legislation impacts
- No tax increase





2019 Budget Direction

- Revenue committee reviewed all revenue increases of \$100K or greater
- Information Technology projects vetted by IS and Technology Advisory Board (TAB)
- Capital Projects vetted by Capital Projects Committee
- Stress tests at 3% of County Funding
- New requests considered (came in at \$35.5M)





Council, Committees and Boards

- Followed Council legislative intent
- Total Compensation Advisory Committee
- TRCC Advisory Board
- Technology Advisory Board
- Capital Projects Prioritization Committee
- Revenue Committee
- And Others





Economic Outlook

- Continued growth through 2019
- Salt Lake County unemployment at 3.2%; national average at 3.9%⁽¹⁾
- Strong job-growth and wage growth outlook is positive
- Construction remains strong but leveling off





2019 Adjusted Tentative Budget







Budgetary Perspective 2019 General & Related Funds

Natural Revenue Growth \$12.3M

Inflation Related Expenditures

- Salaries & Benefits 5.9M
- Health Insurance 2.0M
- Salary Market Increase 823k
- Sheriff Sworn Salary Increases 3.4M

– Compression (excl. sworn)

<u>2.7M</u> \$14.8M





2019 Adjusted Tentative Budget + Compensation—Key Problem Areas

in millions \$

Fund	Ending Fund Balance	Targeted Budget Balance	Deficiency
General Fund and Grant Fund	24.4	37.5	(13.1)
Tourism, Recreation, Cultural, Convention (TRCC)	(4.2)	1.5	(5.7)
Health	(3.1)	2.4	(5.5)
Tax Administration	1.2	1.5	(0.3)

General Fund and Related budget problem to solve: \$24.6M





2019 Budget Other Pressing Priorities

- Annualization of Oxbow Jail
- Employee Compression
- Sworn Compensation
- Law Enforcement





2019 Proposed Budget









- Tax Rate Re-structure –
 from Flood Control to General Fund \$500k
- Increased Fund Balance Transfers to General Fund from TRCC per Advisory Board \$790k
- Increased Visitor Promotion Transfer to Salt Palace for projects (all one-time for capital projects)

\$3.9M

 Transfer from General Fund to the Health Fund

\$2.1M





\$340k

\$333k

\$1.0M



Health Fund Budget Revisions

- Refined revenue projections
 - Increased 2018 ending balance projection
 - 2019 increased fee projection based on
 2018 YTD actual and health fee schedule
- Salary & Benefits contra-account increased
 - The total contra-account is \$1.275M
 - 6 year average underspend is \$2.1M





Budget Solutions 2019 [cont.]

- Compression 1Q \$1.2M
- Tax Administration Fund Unrestricted \$1.1M

All measures taken to address critical priorities are to try to get to YES!

New Requests/Program Reductions \$17.9M





Parks and Recreation

Appropriations vs. General Fund County Funding

in millions \$

	2019 Budget	2018 Budget	2017 Budget
Expenses Less Operating Revenue	29.3	27.8	25.6
TRCC Transfer to the General Fund ⁽¹⁾	(17.7)	(16.4)	(15.5)
TRCC Transfer to the General Fund for Open Space Maintenance	(0.39)	(0.38)	(0.36)
Visitor Promotion transfer to General Fund ⁽²⁾	(2.0)	(2.0)	(2.6)
Parks & Recreation Restricted General Fund Sales Taxes	(7.7)	(7.4)	(6.9)
Reliance on General Fund	1.50	1.61	.21

(1) TRCC fund transfers to Parks & Recreation operations, currently at the maximum recommended by the TRCC Advisory Board.

(2) Visitor Promotion fund transfer to the General Fund for Recreation operations subsidy.





Selected Areas of Focus









Proposed Compensation and Benefits Package

- 3.0% salary increase
 - 2% General Structure Adjustment
- 6.5% health insurance increase
 - As of January 1st
 - No cost increase to employees on HDHP
- \$4.0M set aside for pay compression (4-2019)
- \$1.0M market adjustments
- \$3.4M Sheriff sworn compensation





Significant Proposals

- Salt Palace Capital Improvement Plan (pay as you go, not debt) \$10.1M
- Annualization of Oxbow Jail
- District Attorney 5 prosecuting attorneys
- Law enforcement in general, subject to Council deliberation
- Sheriff 2 Jail Deputy Sergeants, Facility Deputy Sergeant, part time Psychiatrist and other jail related costs

\$551k

\$1.3M

\$617k

\$500k







Information Technology Priorities and Projects

- 2019 Focus on Projects
 - Replace BRASS budget system
 - Recording software system
 - PeopleSoft P-Card module
 - Clerk Electronic Poll Pads
 - Technology Improvement Project funding increased by 2/3
 - Funded maintenance contracts and mainframe work
- Many IT projects not funded
 - Longer term solution is needed







Public Works and Other Services Enterprise Fund

- Current proposal is for a status-quo budget
- The MSD and Metro Townships will deliberate on November 14th
- Will propose adjusting the budget to the customer's request and our revenues, whether increased or decreased
- The Animal Services \$0.9M request to the General Fund was not proposed





Transportation Funding

- Will make the appropriations proposal when the advisory board process is further along
- Conservatively projecting \$40M from the new ¼ percent tax and \$3M from the County of the First Class Highway Fund





2019 Selected New Capital Maintenance or Construction Projects

Calvin Rampton Salt Palace Convention Center	10.1
TRCC - County Capital Projects	11.5
Capital Improvements Fund (Now includes Health)	6.8
Mountain America Expo Center	0.5
Flood Control	2.6
Clark Planetarium	0.3







TRCC Proposal

- Mayor's Proposed Budget aligns exactly with Advisory Board recommendations
- Recommendation includes
 - 40% of TRCC revenues to Parks and Rec ops
 - Maintain \$5.8M of county funding to capital maintenance
 - Slightly increased the equipment replacement program
 - Proposed ending fund balance \$3.6M





TRCC Proposed New Requests

Cottonwood Heights ADA/Family Changing Rooms	\$312,684
Lower Big Cottonwood Climbing Project	52,500
Pioneer Theater – First Stage Youth Outreach Program	100,000
Riverton City Dog Park	100,000
Riverton City Fish Pond	100,000
Salt Lake Area Restaurants Association Festival	25,000
Salt Lake City Three Creeks Confluence Project	606,798
Salt Lake Valley Trails Maintenance and Construction	50,000
Taylorsville City Open Space at Taylorsville Plaza	725,000
Trails Utah – Central Wasatch Improvement Project	31,730
Trails Utah – Hardwick Downhill Trails	30,000
West Valley Cultural Celebration Center Operations	500,000

City/Outside Organization Requests





TRCC Proposed New Requests

County	TRCC Bond Debt Service True-up	\$8,105
	Open Space (total \$500k)	250,000
	Regional Trail Development	1,000,000
	Discovery Gateway AV Technology Update	125,000
Cultural Facilities Support Program	Jordan Valley Paths Garden Exhibit	50,000
	Millcreek Cultural Facilities Master Plan	25,000
	Murray Theatre Renovation	1,818,250
	Utah Cultural Celebration Center AV Technology Update	250,000
Re-Budgets	West Jordan Cultural Arts Facility (CFSP)	1,000,000
	West Jordan Urban Fishery	250,000





TRCC Proposed New Requests

	Valley Regional Park – Softball Complex Ph 2	\$2.2M
	Big Cottonwood Park – Softball Complex Ph 2	\$7M
	Gene Fullmer Recreation Center – Pool Renovation	\$0.6M
	Holladay Lions Recreation Center	\$0.08M
Capital Maintonanco	Wheeler Farm – Various Projects	\$0.2M
Maintenance Projects	Taylorsville Pool - Resurface Slide & Stairs	\$0.06M
(\$5.8M county funding)	Terra Cotta Façade Phase V Funding	\$0.2M
	Equestrian Park	\$0.3M
	Clark Planetarium	\$0.1M
	Capitol Theatre	\$1.5M
	Indirect Costs	\$0.062M







2018 FTE Changes

	New County Funding	Fully or Partially Funded by New Revenue	Time Limited to Full Time	Time Limited	Other
Sheriff	3.00	3.00			
CJAC			1.00	1.00	
District Attorney	5.20				
DRD	3.00				
Mayor Admin	1.00			(1.00)	(1.00)
Mayor Finance					1.00
Community Development & Engagement					(1.00)
Youth Services	(2.00)				
Health	2.00				
Behavioral Health			3.00		
Library	4.00				







2018 FTE Changes [cont.]

	New County Funding	Fully or Partially Funded by New Revenue	Time Limited to Full Time	Time Limited	Other
Eccles Theater					+1-1
Center For The Arts	2.00				3.00
Parks	1.00				
Recreation	0.25				
Solid Waste	(1.00)				
Information Services	1.00		2.00		
Facilities Services		0.25			0.75
Govt Center Operations					(0.75)
Records Mgmt. & Archives		1.00			
Clerk				(1.50)	
Totals	19.45	4.25	6.00	(1.50)	2.00





Analytics









Fund Summary General Fund & Related

in millions \$

Budget Year 2019	Projected Beginning Balance	Budgeted Ending Balance	Projected Ending Balance
General Fund	58.8	38.0	55.8
Flood Control	6.7	1.7	4.6
Health	5.5	2.5	4.3
Planetarium	1.3	0.6	0.8
Grant	1.6	0	0.4
Tax Admin	4.4	1.7	2.6







General Fund Structural Analysis

in millions \$

Budget	Budget End	ing Balance	Actual	Variance to	
Year	Adopted	June	Ending Balance	Adopted Budget	
2014	30.3	33.1	43.5	13.3	
2015	34.4	35.2	47.1	12.7	
2016	32.4	36.4	53.3	20.8	
2017	33.2	43.1	60.3	27.1	
2018	39.7	46.8	58.8*	19.0*	
2019	38.0*	n/a	55.8*	17.8*	

* Projected.





2017 Other Fund Balances Tax Rate And Governmental Funds

OTHER TAX RATE FUNDS	Assigned/ Restricted	Unassigned	Total
115 – Governmental Immunity Fund	\$12,981	\$3,550,220	\$3,563,201
450 – Capital Improvements Fund	572,683	8,067,412	8,640,095
Total	\$585,664	\$11,617,632	\$12,203,296

OTHER GOVERNMENTAL FUNDS	Assigned/ Restricted	Unassigned	Total
120 – Grant Programs Fund	\$1,018,543	\$1,662,843	\$2,681,386
180 – Rampton Salt Palace Conv Ctr Fund	6,241,246	8,282,331	14,523,577
181 – TRCC Tourism Rec Cultrl Conven Fund	4,134,845	7,863,492	11,998,338
182 – South Towne Exposition Center Fund	415,638	3,157,711	3,573,350
185 – Fine Arts Fund	2,134,649	1,836,682	3,971,331
186 – Equestrian Park Fund	8,500	605,107	613,607
280 – Open Space Fund	10,744	914,819	925,563
290 – Visitor Promotion Fund	8,132,593	2,330,139	10,462,733
340 – State Tax Administration Levy Fund	1,445,329	4,169,216	5,614,545
Total	\$23,542,088	\$30,822,341	\$54,364,428





2017 Other Fund Balances Proprietary Funds

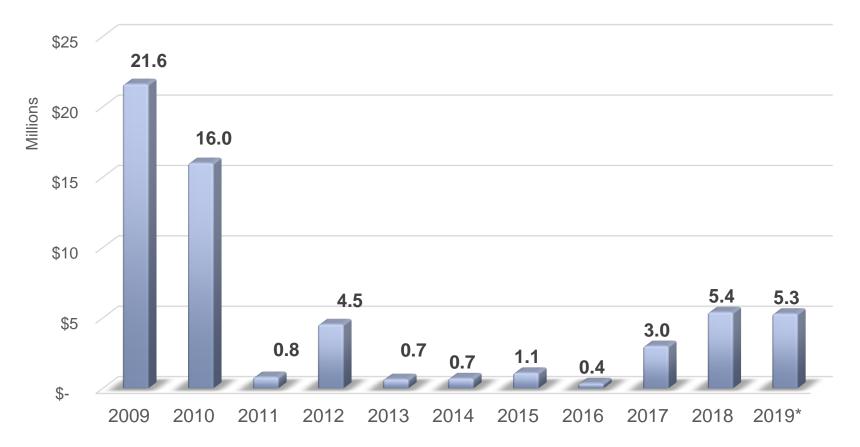
	Cash Balance
620 – Fleet Management Fund	\$8,113,645
650 – Facilities Services Fund	3,379,275
680 – Employee Service Reserve Fund	2,570,503
710 – Golf Courses Fund	1,550,967
730 – Solid Waste Management Facility Fund*	5,103,559
Total	\$20,717,949

* Half of the fund balance is shown for fund 730 in this context because the county is an equal partner with Salt Lake City in the Salt Lake Valley Solid Waste Management Facility, a joint venture.





One-Time Uses of Fund Balance General Fund & Related Funds

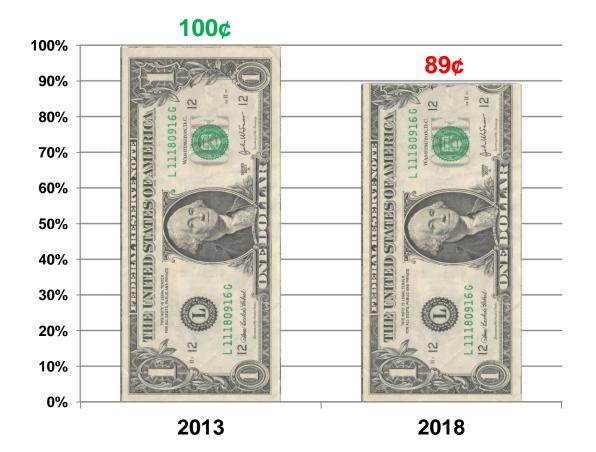


* Based on \$1M one-time draw on Governmental Immunity Fund, \$1.1M un-restriction in the Tax Admin fund, \$2.0M transfer to the Health Fund, and \$1.2M from delay in compression increases to Q2.





Purchasing Power Erosion Due to Inflation

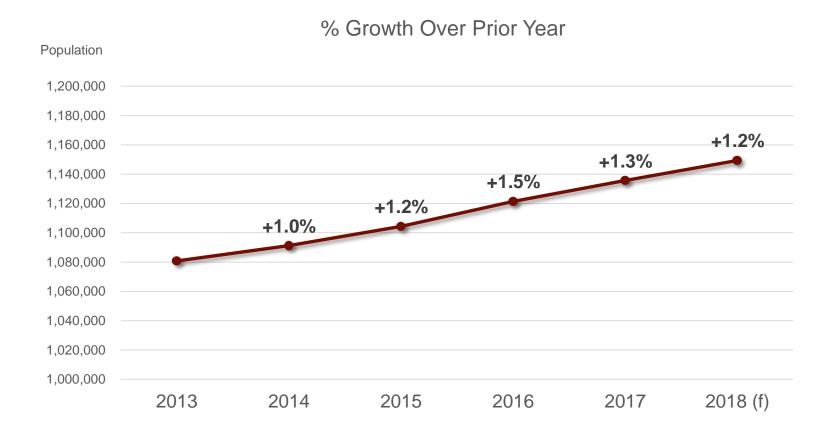


INFLATION INDEX: WEST URBAN CONSUMER PRICE INDEX - ALL URBAN CONSUMERS





County Population Growth Trend



6.3% Cumulative Population Growth from 2013 to 2018

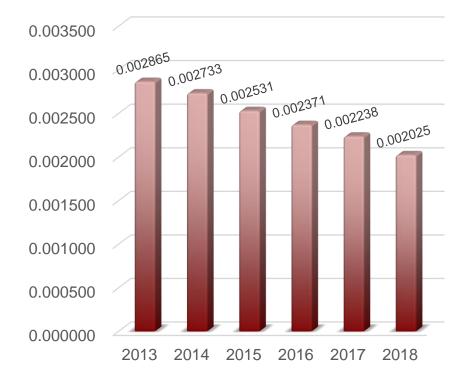


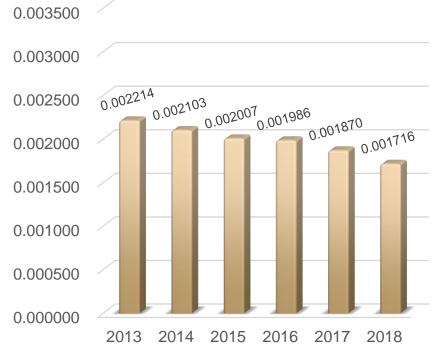


Declining Trend in Property Tax Rates



Countywide Property Tax Rates (Excludes Debt Service & Judgement Levy)











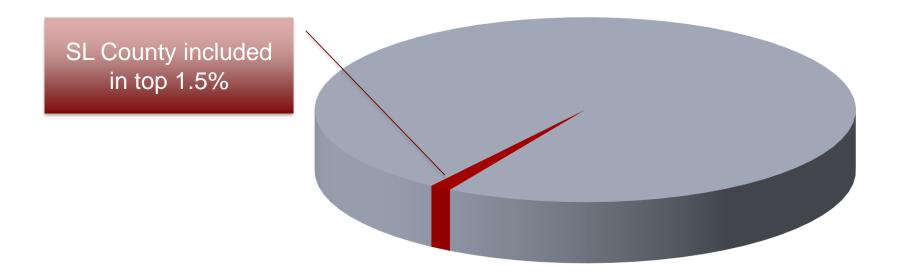
- Possible Issuance of MBA Lease Revenue Bonds
- Possible Tranche 2 of Authorized Parks & Recreation GO Bonds
- TRANS July/August timeframe





Staying Among Financially "Elite"!

Counties Triple-A rated by all 3 rating agencies
 Other Counties









- The economy remains solid
- All funds are balanced
- All reserve requirements are met and remain healthy overall
- Health and Tax Admin funds may need future help from the General Fund
- No tax increase





SALT LAKE 5 BUDGET MODELING TOOL TARGET FUND BALANCE FUND \$58.80M \$349.17M \$21.89M \$429.86M 110--GENERAL FUND \sim Total Available **BEGINNING BAL** Total Revenue TRANS-IN / OFS AGENCY \$356.13M \$36.07M \$37.66M \$35.61M \sim All TRANS-OUT/OFU End Balance Fund Min Balance Total Exp \$39.17M \$37.66M TARGET RESERVE % ORGANIZATION \$39.17M \sim All 11.00% \sim Target Reserve \$75M 35.61M

FUND	REQUEST ID		REQ AMT	BUDGET STAGE	REQUEST DESCRI	PTION	ORG PRIORI	DEPT PRIORITY	~
110GENERAL FUND	0 : BASE BUDGET		\$4,185,317.63	Proposed					
110GENERAL FUND	102200_03 : Transfer Associate Deputy Mayor		\$606.00	Proposed	Transfer Associa	ate Deputy Mayor Dina Blaes from Mayo			
110GENERAL FUND	102200YE01 : WDESK SOFTWARE		\$0.00	Proposed	Additional paycard revenue from a campaign and utilit				
110GENERAL FUND	109900_01 : Capital Projects - IJIS		\$140,328.00	Proposed	Mayor Manage	ment Capital Projects			
110GENERAL FUND	362000_01 : Align Employer Tax Rate		\$0.00	Proposed	[Net-Neutral Shift within Personnel Appropriation] Par				
110GENERAL FUND	500300_04 : TAX RATE SHIFT FROM FLOOD CNTRL TO GF		(\$529,500.00)	Proposed					
110GENERAL FUND	500300YE01 : PAY FOR SUCCESS HNJ REA	CH PRGM FUNDING	\$300,000.00	Proposed					
110GENERAL FUND	605000_03 : F5 Appliance Refresh		\$48,000.00	Proposed	The F5 appliances secure access to the County's web ap				
110GENERAL FUND	605000_10 : Routers, Controllers and Switches		\$275,000.00	Proposed	In planning for continued optimal performance and reli				
110GENERAL FUND	605099_01 : Base appropriation unit shift		\$0.00	Proposed	Equipment replacement lifecycles make it necessary to				
110GENERAL FUND	790000YE01 : FULL TIME MARRIAGE CLERK		\$2,888.00	Proposed					
110GENERAL FUND	820000YE02 · SLC REVENUE CORRECTION			Proposed	The navment schedule that was used to prenare adjust				~
Total			(\$51,994,587.37)				970	2221	
SELECTION - NEW REQUESTS PROPOSED SE			Lection - Str	ESS TEST		SELECTION - REQUESTS	NOT PRO	POSED	
		102000_03 : BI Da	or BI Data Analyst F ita Analyst FTE REq NTERNSHIP PROG	uest		 Select All (Blank) 102000_03 : Bl Data Analyst FTE R 410000_04 : General Fund Revenu 605000_06 : Exchange Online 	Equest		

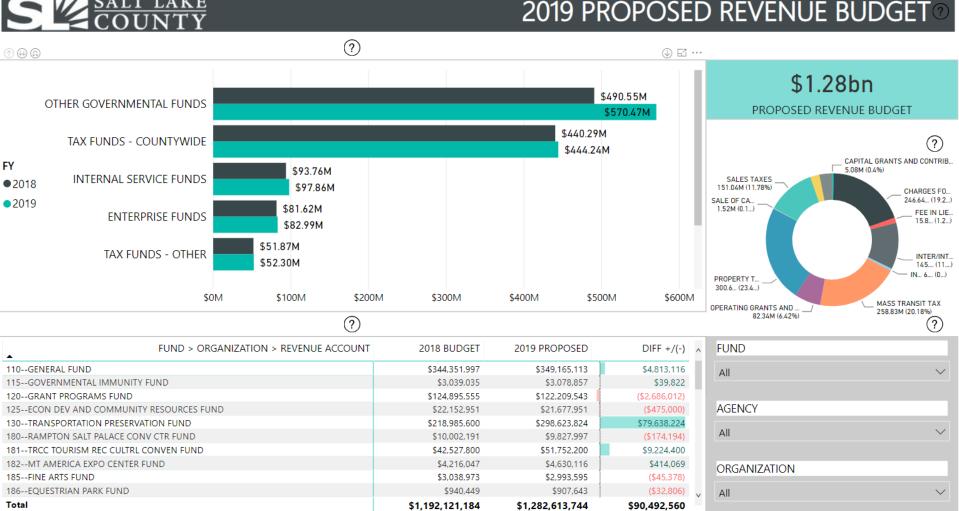
G05000 09 : CommVault Equipment

102000 07 : UAC Membership Dues Increase

▼ 101500 02 : Transfer Emergency Services to Org 4350





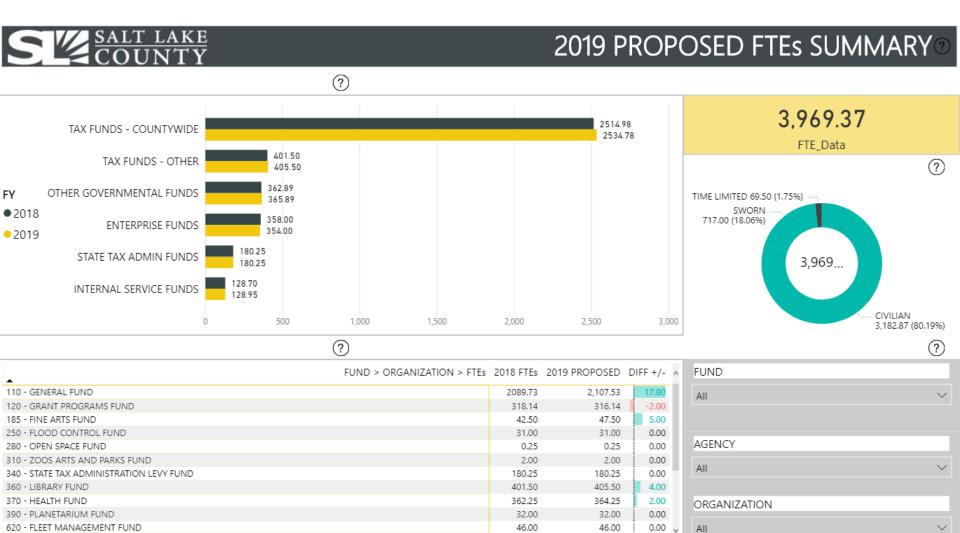


2019 PROPOSED REVENUE BUDGET ©





Total



3946.32

3,969.37

23.05

















Mayor's Proposed Budget Book, including this presentation, is available online:

http://slco.org/mayor-finance/budget/2019budget-information/

